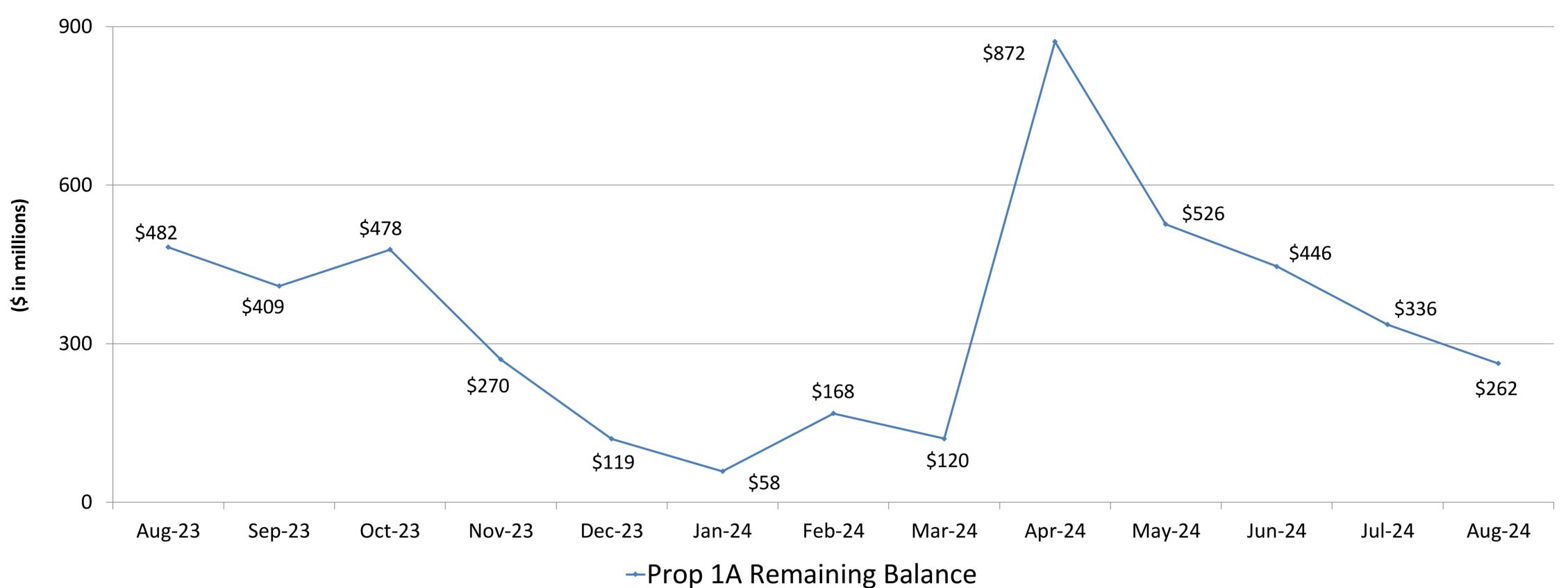


Data through August 31, 2024

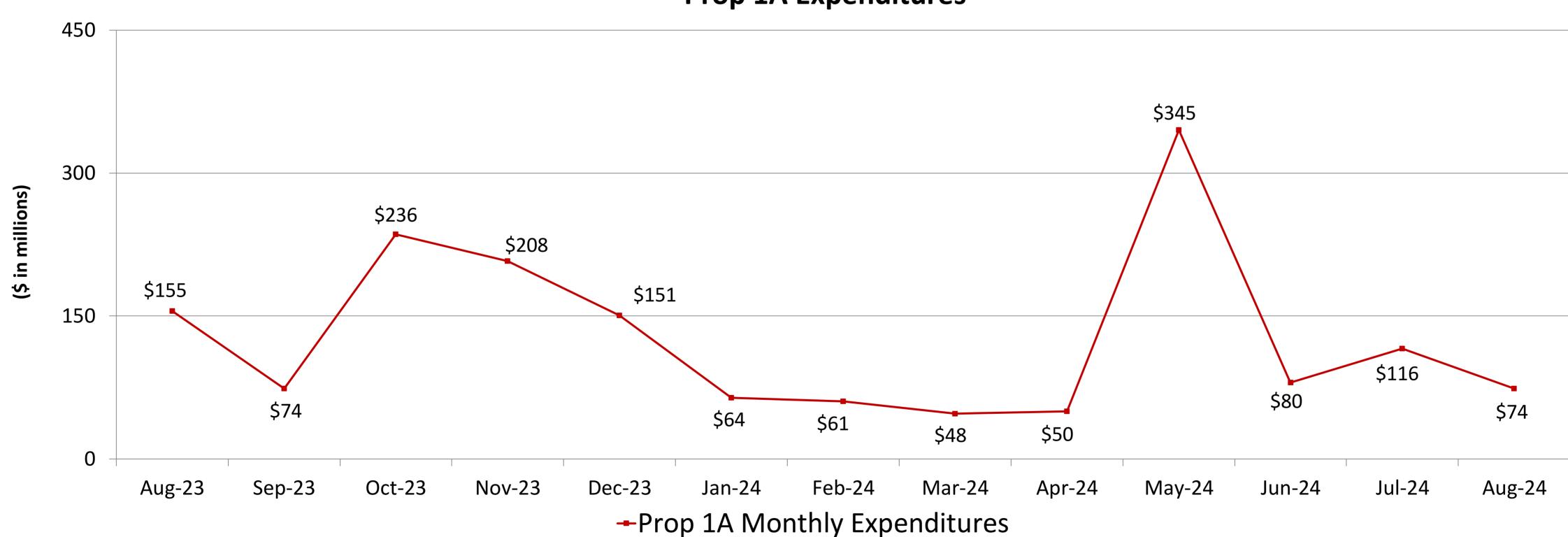
		Pr	op 1A Bond Fur
Prop 1A Fund Transaction Breakout for August	Notes		Amount
Cash Balance as of 08/01/2024	2	\$	336,131,090
Prior Month Adjustment		\$	-
Bond Cash Expensed		\$	(73,951,890)
Bond Cash In		\$	-
Reimbursement Cash In		\$	-
SMIF Interest Income		\$	-
Change in PTA Loan Cash		\$	-
Prop 1A Cash Balance as of 08/31/2024		\$	262,179,200

6043)			
	Fiscal Year	Notes	Bond Sales/Interest
FY20	21-22 and Prior		\$ 3,922,470,000
FY20	22-23		\$ 1,609,855,000
FY20	23-24		\$ 1,270,000,000
Total	Bond Sales		\$ 6,802,325,000
Inter	est Earnings	3	\$ 69,220,613
Total	Prop 1A Funding	1, 4	\$ 6,871,545,613

Prop 1A Remaining Balance



Prop 1A Expenditures



<u>Footnotes</u>

- 1 Prop 1A bond sales are conducted twice a year by the State Treasurer's Office (STO) in the spring and fall.
- 2 Beginning balance includes a \$450K Advance to Office Revolving Fund (ORF). Advance to ORF represents cash available for disbursement to facilitate efficient reimbursement of invoices. Upon replenishment of the full ORF balance, \$450K becomes accessible to Prop 1A Bond Fund appropriations for use.
- 3 The Authority received notification from the Department of Finance and State Treasurer's Office that accumulated interest earnings associated with Prop 1A commercial paper and bond proceeds are now available to use for the project. This additional cash will be applied to the Authority's existing \$9B Prop 1A authorization and will not increase the \$9B cap.
- 4 The Authority has \$1.5B available through commercial paper or bond sale, which was authorized in the Fall 2024 bond survey. The proceeds will not be reflected until the Authority submits a request for funds to STO and issuance is completed.

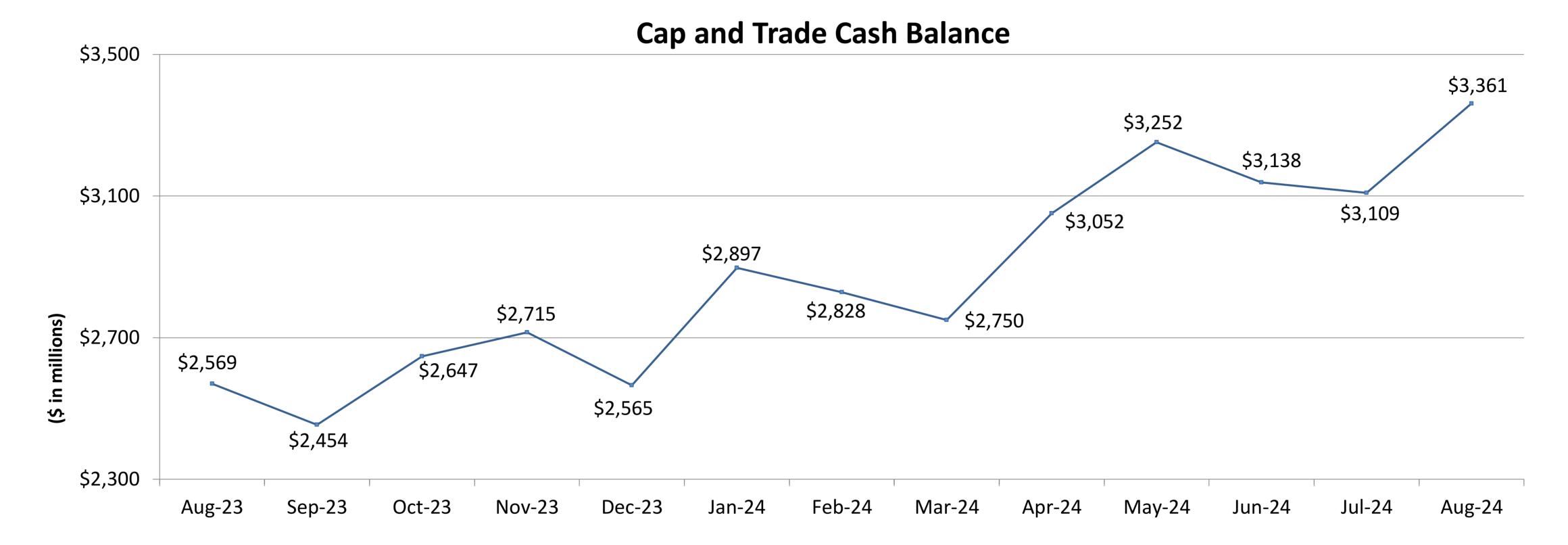


Data through August 31, 2024

Cap and Trade Fund (3228)

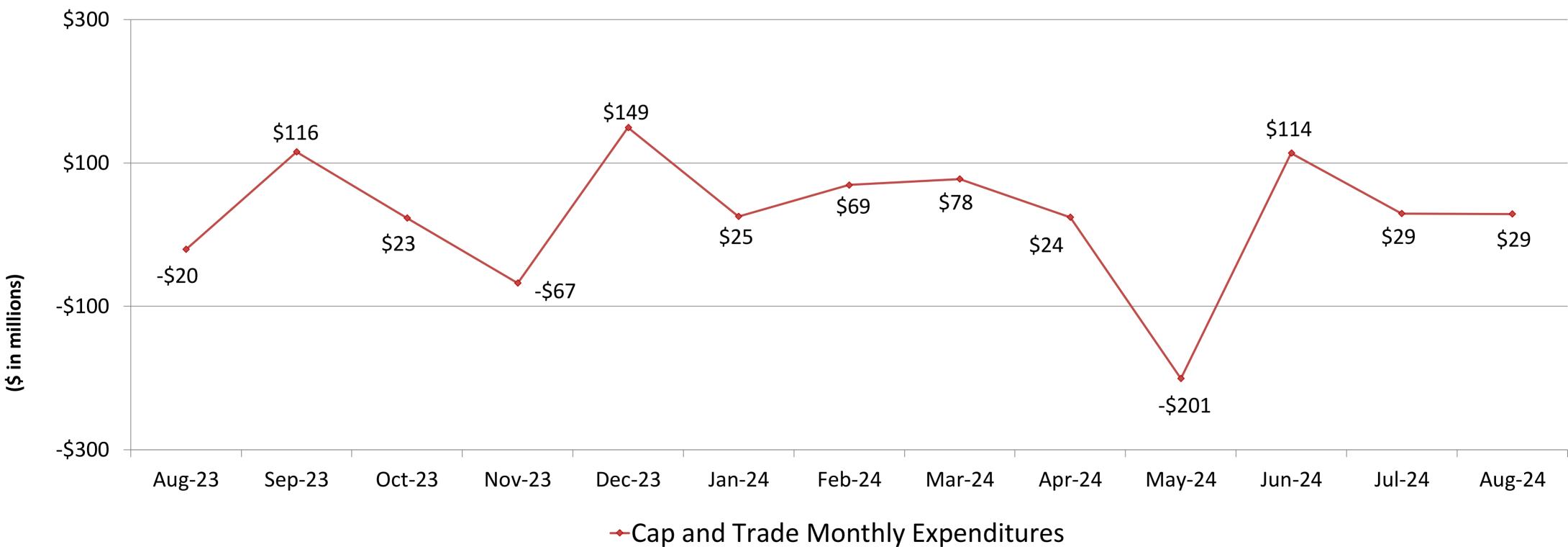
Cap and Trade Transaction Breakout for August	Notes	Amount
Cash Balance as of 08/01/2024	2	\$ 3,109,150,868
Prior Month Adjustment		\$ -
Cash Expensed		\$ (28,731,910)
Cash In		\$ -
Interest Income		\$ -
Executive Order/Spending Authority	3	\$ 281,056,000
Current Month Budget/Adjustment		\$ -
Cap and Trade Cash Balance as of 08/31/2024		\$ 3,361,474,958

Fiscal Year	Notes	Proceeds	
2014 Budget Act Appropriation		\$	250,000,000
2014 Budget Act Approp. Reversion		\$	(12,056,000)
Senate Bill 862 (2014)		\$	400,000,000
Subtotal		\$	637,944,000
FY2021-22 and Prior		\$	4,399,953,000
FY2022-23		\$	906,498,000
FY2023-24		\$	899,609,000
Current Fiscal Year	3, 4	\$	281,159,000
Subtotal		\$	6,487,219,000
Total Cap and Trade Funding	1, 4	\$	7,125,163,000



-- Cap and Trade Remaining Balance

Cap and Trade Expenditures



<u>Footnotes</u>

- 1 Cap and Trade auctions occur quarterly (Aug, Nov, Feb, May) and are subject to administrative adjustments by the Department of Finance (e.g. foreign exchange rate and state operation adjustments). Total Cap and Trade Funding includes Budget Act Appropriations, auction proceeds, and state operations
- 2 Beginning balance includes a \$10M Advance to ORF. The ORF represents cash available for disbursement to facilitate efficient reimbursement of invoices. Upon replenishment of the full ORF balance, \$10M becomes accessible to Cap and Trade Fund appropriations for use.
- 3 FY2024-25 Cap and Trade funding includes: Jul-24, \$103K (Budget Act Authority), May-24, \$281.1M (Executive Order).
- 4 The Aug-24 Cap and Trade auction proceeds are estimated at \$130.4M. This report will be updated once the journal entries have been completed by State Controller's Office.

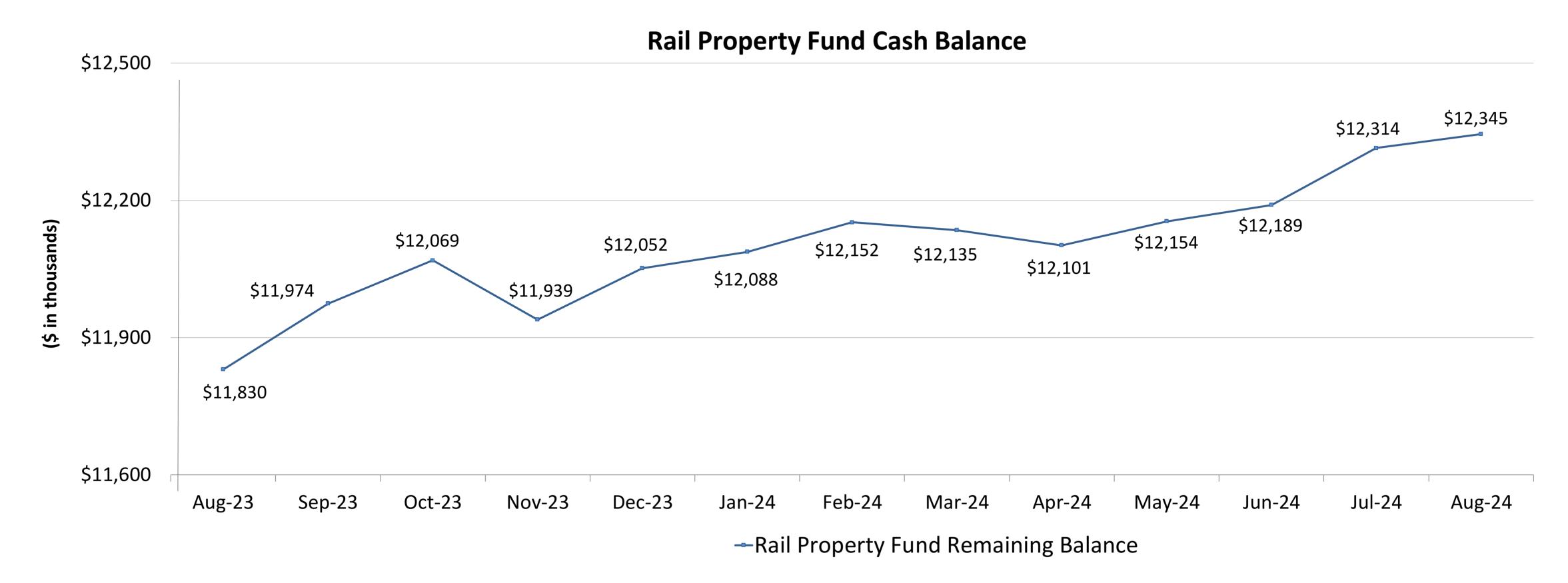
CA High-Speed Rail Authority Cash Management Report November 7, 2024 Report

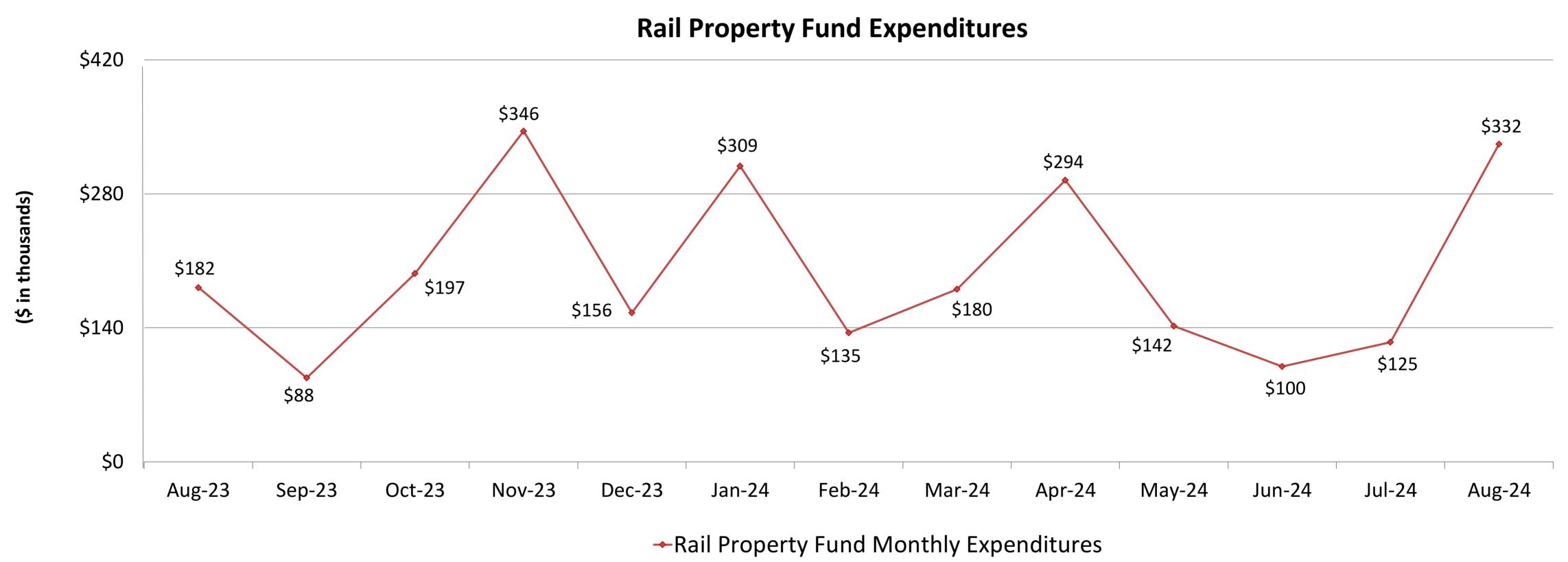


Data through August 31, 2024

	Rail Property Management Fund (9331)					
Rail Property Fund Transaction Breakout for August	Notes		Amount	F		
Cash Balance as of 08/01/2024		\$	12,314,205	FY2021-22 and		
Prior Month Adjustment		\$	-	FY2022-23		
Cash Expensed	2	\$	(331,890)	FY2023-24		
Cash In		\$	362,608	Current Fiscal Yo		
Current Month Budget/Adjustment		\$	-	Cumulative RPN		
RPMF Cash Balance as of 08/31/2024	1	\$	12,344,923			

		_	
Fiscal Year	Notes	Revenue	
FY2021-22 and Prior		\$	13,956,257
FY2022-23		\$	2,432,480
FY2023-24		\$	2,807,994
Current Fiscal Year		\$	612,581
Cumulative RPMF Revenue	1	\$	19,809,312





<u>Footnotes</u>

- 1 This fund receives revenues from leases/rents collected on property acquired that is not yet delivered to the design-builders for construction. The Budget Act of 2024 appropriated \$2.5M to be used for the development, improvement, and maintenance of the high-speed rail system and associated properties and also appropriated \$6M to be used for the Central Valley Segment acquisition.
- 2 Fluctuations in monthly expenditures are primarily due to timing of invoice submission by vendors and a Pro-Rata cost, which is a state administrative assessment determined by the Department of Finance, that is charged three times a year.