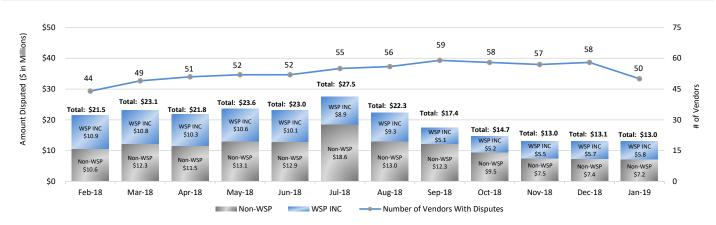
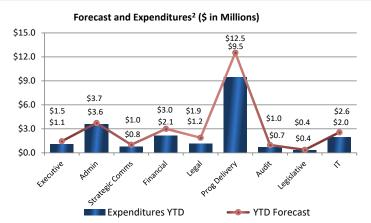
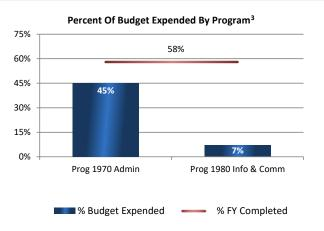
Data as of January 31, 2019

## **Accounts Payable Disputes Summary**

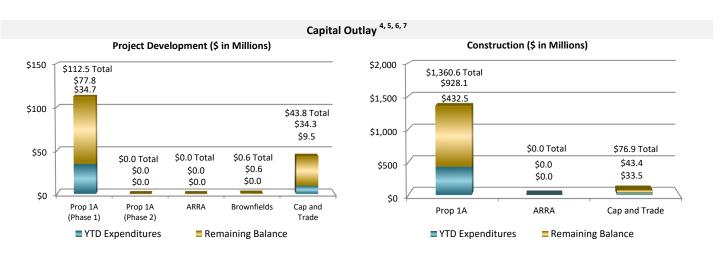


## State Operations<sup>1</sup>





- Source: March 2019 Administrative Budget and Expenditures Report.
- <sup>2</sup> Monthly forecast represents a straight-lined pro-rated portion of the annual budget.
- $^{\rm 3}$   $\,$  Programs 1975 and 1985 are included in Program 1970 totals.



- $^{\rm 4}$  Source: March 2019 Capital Outlay and Budget Expenditures Report.
- $^{\rm 5}$  Displays YTD Expenditures and Remaining Balance of budget for FY2018-19.
- <sup>6</sup> Values may not add up due to rounding.
- <sup>7</sup> ARRA federal expenditures were completed in prior fiscal years and no additional expenditures are anticipated.